



Space Communication Rates at Multi-Gbps (SCRAM)

Prepared for NASA's Workshop on X-Ray Mission Architectural Concepts December 15, 2011





计关键 医肾 化氯 化 医结 经证 医结 化合 医子 医试 经证 化试 化法 化法 化分子分子

 Inform science community of the state-of-theart in space communications to enable new and more capable astronomy missions





3

- L-3 Overview
- L-3 Experience in Space
- SCRAM Background
- SCRAM Benefits
- Enabling Technologies
- Key Performance and Technical Parameters
- Previous Demonstrations and Tests
- Technical Maturity
- Existing Space Hardware
- Contact Information

L-3 Communications Corporation



Hi-Tech Defense Systems & Products Supplier

- Prime Systems Integrator
 - ISR Collection Platforms
 - Training & Simulation
 - Aircraft Modernization & Maintenance

Sub Systems Integrator/Supplier

- Digital Wireless Communication Networks
- Shipboard Communication & Power Systems
- SATCOM Terminals
- Airport Security Systems
- Missile & Munitions Fuzes
- Telemetry & Instrumentation

Founded:	1997
2009 Annual Sales:	\$15.6B
U.S. Defense Industry Rank:	# 6
Employees:	67,000



Communication Systems Group





- Space Communications
- Telemetry and UGV
 Communications
- Integrated Communications
- ISR Communication Systems
- Information Assurance
- Tactical and Strategic SATCOM Terminals
- Sustainment Support
 and Services
- Fiber Optic Networks

L-3 Experience in Space



ORS – 2 (Operationally Responsive Space-2)

- Under development for 2013 delivery
- Space-qualified, Ka-band system operating at 600 Mbps

ORS – 1 (Operationally Responsive Space-1)

- Launched: June 2011
- · Space-qualified, Ku-band system operating at 274 Mbps
- Designed to test and demonstrate the rapid development and qualification of militarily relevant spacecraft

TacSat-3

- Launched: May 2009
- Modified airborne communication system hardware, upgraded for space applications, under budget and ahead of schedule.
- TacSat-3 communications continues to operate today.

TacSat-2

- Launched: December 2006
- · Modified airborne communication system hardware, upgraded for space
- TacSat-2 communications payload exceeded mission lifetime goal by a factor of 2.

DICE (Dynamic Ionosphere CubeSat Experiment)

- Launched: October 2011
- Delivered Cadet, a compact, low-power, high data rate transceiver designed for small satellite applications



TacSat-3

TacSat-2

ORS-1




6

SCRAM Background



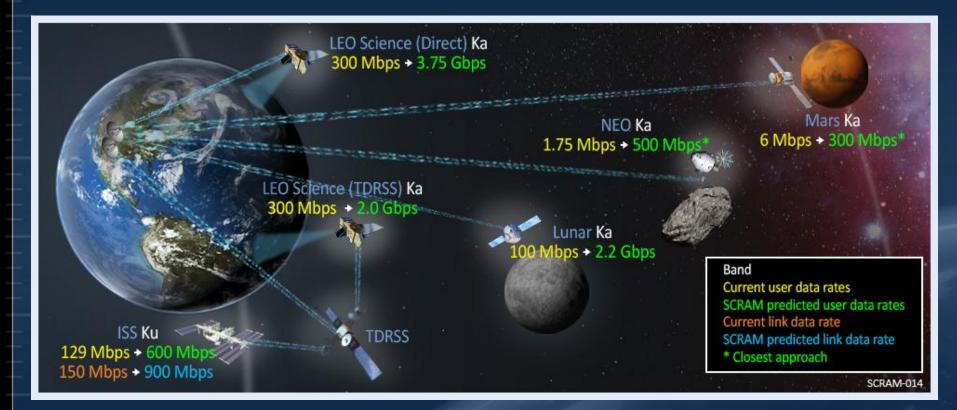
- Space transmitter leverages two existing TRL 5 (space) systems:
 - Space Common Data Link
 - Networking algorithms, C2 interfaces, space qualified parts, card layout, and mechanical design
 - SAFEGARD (AFRL)
 - Advanced digital firmware algorithms
- Ground terminal is the SAFEGARD hardware
 - Direct integration with ground system demonstrated in 2 hours
 - June 2012 flight demonstrations



SCRAM Increases Communications Capabilities



8

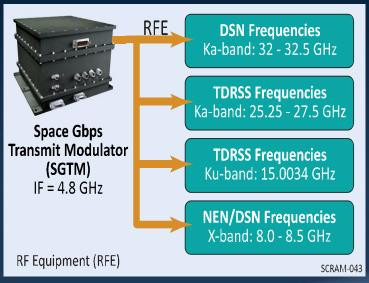




- High data rates
 - 2.0 3.4 Gbps over TDRSS
 - 3.75 Gbps LEO direct to ground
 - Multiple sensors
 - Enhanced sensors
- Enlarge mission design trade space
 - Reduce spacecraft antenna size
 - Reduce ground antenna size
 - Reduce overall system power
 - Reduce complexity
- Reduced costs
 - Reduce satellite contact time
 - Heritage programs share common development platforms and upgrades
 - Heritage programs provide solid financial base leveraging common component purchases and software development activities
- Flexibility for technology infusion
 - Reprogrammable digital core supports missions with long durations
 - Waveform Flexibility

No NASA mission should ever be limited by communication hardware again!

This document consists of L-3 Communications, Communication Systems-West Division general capabilities information that does not contain controlled technical data as defined within the International Traffic in Arms Regulations (ITAR) Part 120.10 or Export Administration Regulations (EAR) Part 734.7-11. © Copyright L-3 Communications Corporation 2011



SCRAM Frequency Flexibility: SCRAM supports all NASA SCaN mission networks with minor changes to the system



9

Expanding Trade Space Options



- •L-3 enabling technologies support a variety of system configurations and parameters
- Spacecraft developers can select components that meet the mission goals and budgets without sacrificing performance
- Example Illustration:

Trada Daramatara	S/C Antenna – 10 cm		S/C Antenna – 1 m	
Trade Parameters	20 W PA	40 W PA	20 W PA	40 W PA
Ground antenna – 1 m	210 Mbps	420 Mbps	1280 Mbps	1470 Mbps
	(QPSK)	(QPSK)	(32APSK)	(64APSK)
Ground antenna – 2 m	510 Mbps	660 Mbps	1540 Mbps	1800 Mbps
	(QPSK)	(8PSK)	(64APSK)	(128QAM)

Notes: S/C – Spacecraft PA – Power Amplifier Bandwidth was restricted to 300 MHz maximum

SCRAM expands the mission design trade space

10

L-3 Technologies Enable Multi-Gbps Rates



11

Higher Order Modulation

Method

Leverage military/commercial investment in bandwidth efficient modulation schemes

Benefits

- L-3 algorithms are able to send more data in the same bandwidth
- Algorithm efficiency reduces implementation loss

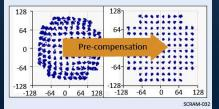
Pre-compensation

Method

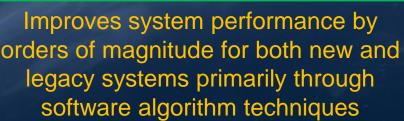
Adapts to the linear/nonlinear effects of the channel

Benefit

Enhances system performance without prior knowledge of each element



Cleaner spectrum improves performance



This document consists of L-3 Communications, Communication Systems-West Division general capabilities information that does not contain controlled technical data as defined within the International Traffic in Arms Regulations (ITAR) Part 120.10 or Export Administration Regulations (EAR) Part 734.7-11. © Copyright L-3 Communications Corporation 2011







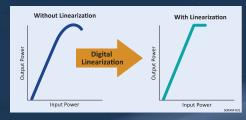
Amplifier Linearization

Method

Operates closer to saturation without distortion

Benefit

Linear transfer function increases system performance



Linearization fully exploits hardware capabilities for maximum performance

orders of magnitude for both new and

Key Performance and Technical Parameters

	una a a pra a pra a a a a a a		Cool	
	Key Performance Parameters	Threshold Criteria	Goal	
1.	Reprogrammable	Perform updates during testing	N/A	
2.	Dial-a-rate from Mbps to Gbps	Vary data rates between 250 Mbps and 2.0 Gbps	3.0 Gbps	
3.	Digital Pre-compensation	Demonstrate with and without pre- compensation	N/A	
4.	Bandwidth efficient modulation	QPSK up to 32-APSK, FEC: 7/8, 9/10	64-APSK	

Intermediate frequency output = 4.8 GHz

N/A

12

5. Multiple frequency capability

Key Technical Parameters	Threshold Crit	eria	Goal
1. Launch/flight environments	Shock Breakpoints	Vibration:	Envelope
	100 Hz, 100 g	18.5 Grms for	GEO launch
	1.3 kHz, 2500 g	60 sec	opportunities
	10 kHz, 2500 g		
2. Power	< 100 W		< 80 W
3. Weight	6 kg		5 kg
4. Dimensions	20 cm x 20 cm x 13 cm		18 cm x 18
			cm x 12 cm
5. Mission Duration	7 years		15 years
 Reliability (using MIL-HDBK- 217F N2) 	R(t) > 90%		R(t) > 95%



13

TDRSS Ka-band test results

Company	Data Rate	Waveform
L-3	1.6 Gbps	8 PSK
L-3	2.0 Gbps	16 APSK
Other	1.0 Gbps	O-QPSK

L-3 demonstrated:

- With 8 PSK, 2dB improvement over alternative communications systems
- With 16 APSK, twice the previously demonstrated rate through TDRSS without any system modifications

Higher performance compared to other supplier algorithms and twice the previously-demonstrated maximum data rate over TDRSS

ISS Ku-Band Link Demonstration Results




Return Link Data Rates

Description	Information Bit Rate (Mbps)
Current ISS rate	129
ISS upgraded rate*	258
L-3 rate achieved	600

* ISS upgrade planned in 2012

- Conducted the demonstration at NASA JSC Electronic Systems Test Lab in May 2011
- Utilized a copy of the Ku-band RF hardware on orbit



Primary and backup ISS Ku-band antennas

Demonstrated return info rate 4 times the existing rate

TDRS Testing

3

15

- Completed testing of L-3 software algorithms at Boeing El Segundo facility with the TDRS-K testbed
 - July 25 August 5, 2011
- Provided benchmarking of standard SNUG* waveforms against the TDRS-K hardware



- Demonstrated error free communication at 3.4 Gbps using a DVB-S2** based waveform
- Test report available upon request
- * SNUG Space Network Users' Guide (SNUG), 450-SNUG, Rev. 9, NASA GSFC, August 2007
- ** DVB-S2 Digital Video Broadcast Satellite, 2nd generation

Path to Technical Maturity



- SCRAM technology already NASA TRL 5
- Demonstrations and testing
 - Multiple events completed with more planned
- Development funding 40% secured
 - Seeking remaining portion to complete development
- Multiple ride share opportunities identified






17

Space Common Data Link

- Operational Space System with:
 - Transmitter
 - RF Equipment
 - Antenna
- 274 Mbps
- Currently transmitting sensor data





The Space CDL system provides lightweight, wideband data link capability adaptable to a variety of space-based applications. It consists of separate transmitter and receiver modules that can be matched with a variety of antenna and power amplifier options based on mission requirements.

Key Features

- Rad Hard
- IP-Enabled
- Software programmable modem
- Extensive ground infrastructure
- Full-duplex or simplex available
- Embedded Type 1 encryption
- Compatible with typical LEO satellite requirements



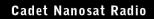
Communication Systems - West






• Nanosat transceiver:

- Simplex transmitter/receiver
- Store and forward design
- 4 Gbit internal storage
- •100 Mbps
- Operational on two 1.5U cubesat spacecraft







The Cadet radio is a compact, low power, high data rate transceiver designed for small satellite applications. No larger than most cell phones, the Cadet makes use of softwaredefined radio technology, providing for exceptional mission agility.

Key Features

- Low power design for minimum satellite power consumption
- Up to 100 Mbps data rates, depending on configuration
- Implements the latest bandwidth-efficient modulation and FEC techniques
- "Store and Forward" architecture
- Scalable software-defined architecture
- Rapid customization time
- Extensible to air, ground, and maritime micro platforms

18

Communication Systems – West



Contact Information



For more information, please contact:

Todd McIntyre 801-606-4327 Todd.McIntyre@L-3com.com

Mike Norris 801-594-2802 Michael.P.Norris@L-3com.com

Thank you!